

## TCSE16M028VISNIR-F | DATASHEET

### High-resolution telecentric lenses for 4/3", APS-C, APS-H and full frame sensors



# REACH

#### **SPECIFICATIONS**

_									
വ	nti	cal	cr	ec	ifi	C 2	ti		nc
•	PLI	Cal	3	Jec		Ca	u	U	u.e

Optical specifications		
Magnification		1.500
Image circle	(mm)	37.4
Max sensor size		2.4"
Working distance <sup>1</sup>	(mm)	211
Wavelegth range	(nm)	450-960
wf/N <sup>2</sup>		16-32
Telecentricity typical (max) <sup>3</sup>	(°)	<0.06 (0.08)
Distortion typical (max) <sup>4</sup>	(%)	<0.06 (0.08)
Field depth <sup>5</sup>	(mm)	0.37
Resolution (max) <sup>6</sup>	(µm)	7

#### **Mechanical specifications**

Mount <sup>7</sup>		F
Phase adjustment <sup>8</sup>		Yes
Length <sup>9</sup>	(mm)	356.1
Front diameter	(mm)	60.0
Mass	(g)	1479

#### **ADDITIONAL NOTE**

This lens works in VIS and IR wavelength range separately, changing working distance between the two configurations.

#### **KEY ADVANTAGES**

Wide image circle for sensors up to 45.7 mm.

**Excellent resolution and low distortion** for accurate measurements.

**Long working distance** perfect for the inspection of electronic components.

**Robust design** ideal for industrial environments.

Detailed test report with certified optical parameters.

**TCSE series** series features very high-resolution telecentric lenses designed for various large sensor formats up to full frame. TCSE lenses offer excellent optical performance ensuring unmatched resolution and low distortion.

#### **FIELD OF VIEW**

Sensors	(mm x mm)
4/3" (15.29 x 15.30 mm x mm)	10.19 x 10.20
APS" (22.36 x 16.77 mm x mm)	14.91 x 11.18
CHR70M" (31.00 x 21.99 mm x mm)	20.67 x 14.66
CMV50000" (36.43 x 27.62 mm x mm)	⊘ = 18.41

- $^1$  Working distance: distance between the front end of the mechanics and the object. Set this distance within  $\pm 3\%$  of the nominal value for maximum resolution and minimum distortion.
- <sup>2</sup> Working f/N: the real f/N of a lens in operating conditions.
- Maximum angle between chief rays and optical axis on the object side. Typical (average production) values and maximum (guaranteed) values are listed
- <sup>4</sup> Percent deviation of the real image compared to an ideal, undistorted image. Typical (average production) values and maximum (guaranteed) values are listed.
- 5 At the borders of the field depth the image can be still used for measurement but, to get a very sharp image, only half of the nominal field depth should be considered. Pixel size used for calculation is 3.45 µm.
- <sup>6</sup> Object side, calculated with the Rayleigh criterion with  $\lambda$ = 520 nm
- <sup>7</sup> FD stands for Flange Distance (in mm), defined as the distance from the mounting flange to the camera detector plane.
- <sup>8</sup> Indicates the availability of an integrated camera phase adjustment feature.
- <sup>9</sup> Measured from the front end of the mechanics to the camera flange.

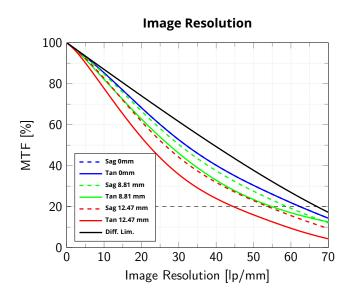
#### **COMPATIBLE PRODUCTS**

Full list of compatible products available here.

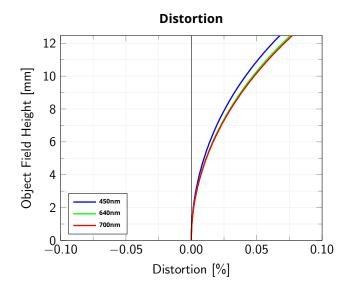


A wide selection of innovative machine vision components.

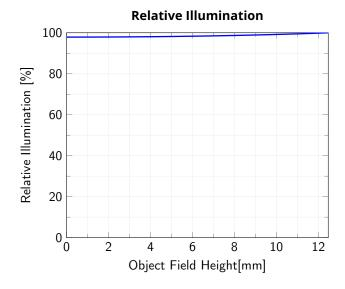




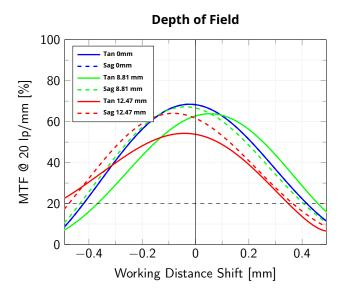
Modulation Transfer Function (MTF) vs. Image Resolution, wavelength range 450-700 nm, wf/N = 16



Object Field Height vs. Distortion, from the optical axis to the corner of the field of view, wf/N = 16

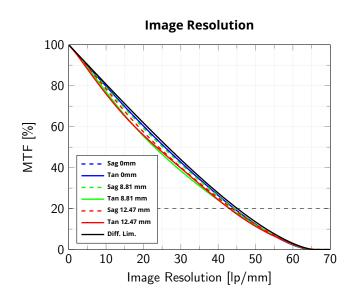


Relative illumination vs. Object Field Height, from the optical axis to the corner of the field of view, wf/N = 16

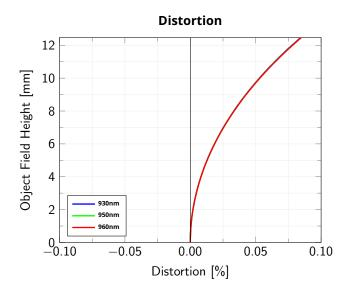


Modulation Transfer Function (MTF) @ 20 lp/mm vs. Working Distance Shift from the best focus Working Distance, wavelength range 450-700 nm, wf/N = 16

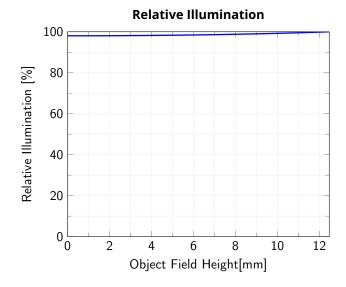




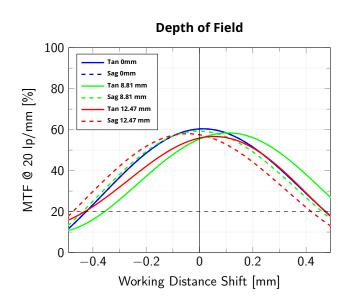
Modulation Transfer Function (MTF) vs. Image Resolution, wavelength range 930-960 nm, wf/N = 16



Object Field Height vs. Distortion, from the optical axis to the corner of the field of view, wf/N = 16



Relative illumination vs. Object Field Height, from the optical axis to the corner of the field of view, wf/N = 16



Modulation Transfer Function (MTF) @ 20 lp/mm vs. Working Distance Shift from the best focus Working Distance, wavelength range 930-960 nm, wf/N = 16